

Here is CERO | it's new. it's 3D. it's ideal for your cell culture



Meet a brand-new device for your cells.

+ Spheroids + Organoids + iPS Cells + Primary Cells +

CERO. A Benchtop Incubator & Bioreactor

[zero gravity, zero work load, highest yield]

Convenient, simple Process high cell yields, long term culture,

cost-effective

Relevant Cells proprietary 3D cell culture technology,

better diffusion, accelerated maturation

Consistent Results scalable to production level,

automatable



Prof. Dr. Heikenwälder, Chronic Inflammation and Cancer, Deutsches Krebsforschungszentrum (DKFZ), Heidelberg, Germany

"Cultivating hepatocyte spheroids in CERO considerably improves expansion, differentiation, maturation and hepatic virus infection compared to monolayer culture. Our research takes advantage from healthy cells even from long-term cultures in CERO. Moreover, we are now able to perform 3D long-term culture of human tissue specimen in CERO - a paradigm shift."



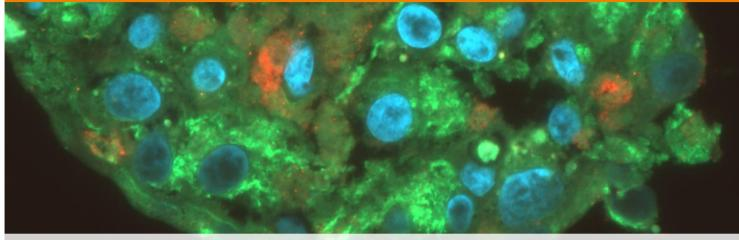
Find out more now. Get in touch.

- + Test it! Schedule your product demo + Join us for a free 15' webinar cero.ols-bio.de
- Get in touch for further information: mail info@ols-bio.de | www.ols-bio.de fon 0421 2761 690 | fax 0421 2761 6919 OLS OMNI Life Science GmbH

For research use only. Not for use in diagnostic procedures.



Here is CERO | it's new. it's 3D. it's ideal for your cell culture



Enhance your cell-based research.

IF Image of Hepatocoyte Spheroid Blue: DPI, Green: Albumin, Red: Pan-Cytokeratin

+ Spheroids + Organoids + iPS Cells + Primary Cells +

CERO. A Significant Gain for Your Research

[zero gravity, zero work load, highest yield]

Outstanding Cell Quality Fully functional and validated cells

Less Workload Time-saving, automatic procedures,

standardized protocols, walk-away

operation

Highest Yield More mature cells, more relevant cells

for drug discovery



All spheroid images by T Riedl¹, A Keric², M Heikenwälder¹

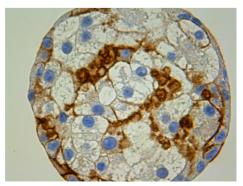
¹Chronic Inflammation and Cancer (F180), Deutsches Krebsforschungszentrum (DKFZ), Heidelberg, Germany

²OLS, OMNI Life Science GmbH & Co. KG Healthy long-term cultures (2 – 3 months) of spheroides. CERO optimizes nutrient exchange with the medium and provides high biomass of mature cells.

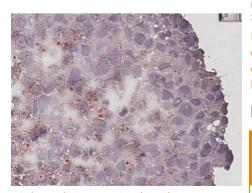
Find out more now. Get in touch.

+ Test it! Schedule your product demo + Join us for a free 15' webinar cero.ols-bio.de

Get in touch for further information: mail info@ols-bio.de | www.ols-bio.de fon 0421 2761 690 | fax 0421 2761 6919 OLS OMNI Life Science GmbH



Hepatocyte Spheroid CAIX as hypoxia marker, hepatocytes undergoing hypoxia (brown)



Spheroid cryo-section (4µm) Sudan Red staining. Red: fat deposits generated by hepatocytes.

For research use only. Not for use in diagnostic procedures.